OUTDOOR LIVING COLLECTION

Create your dream outdoor living space with our garden rooms, pergolas and verandas







Enjoy your garden more

Simply call us on O1773 842 307, email us at gardenbuildings@eurocell.co.uk or visit **eurocell.co.uk/gardenrooms** to make an enquiry today.

CONTENTS

RGOLAS & VERANDAS	
rou	4
ERENCE	8
	9
	10
	12
	16
	30
	3 4
KE LIVING SPACE	38
	40
	4 8
	50
GUIDE	52
N	
RFECT PLACE	54
SION	55
	55
RGOLAS & VERANDAS	
	56
CKLIST	58
LA LA COMPANY AND A REAL PROPERTY AND A REAL P	

Our friendly call centre advisors are here to help Monday - Friday: 8:30am to 5:00pm

DISCOVER...

GARDEN ROOMS, PERGOLAS & VERANDAS DESIGNED AROUND YOU



Stop imagining and start planning...









AN OUTDOOR LIVING SPACE TO COMPLEMENT YOUR HOME

Creating a garden room, pergola or veranda that enhances your lifestyle is essential. That's why we offer a range of customisable options that allow you to personalise your building to suit your needs

Let us inspire you

Browse this brochure to see our ranges and get some inspiration. And don't forget, we're on-hand to take you through the process every step of the way.

Our buildings are designed to blend into their surroundings, making them a beautiful addition to your garden. And they meet UK building regulations, so planning permission isn't usually needed^{*}.

*See page 55 for more information

Simply call us on **O1773 842 307**, email us at **gardenbuildings@eurocell.co.uk** or visit **eurocell.co.uk/gardenrooms** to make an enquiry.

We'll chat through your needs and arrange a time to carry out a home survey. We'll then send you your bespoke design and quote. And if you'd like to go ahead, we'll arrange a convenient time to fit.







THE EUROCELL DIFFERENCE TRUST US TO DELIVER YOUR DREAM OUTDOOR LIVING SPACE

need it.



Trusted by the trade for over 45 years A UK leading manufacturer, distributor and recycler of building products.



Made and recycled in the UK

We recycle around 3 million window and conservatory frames each year and use some of that material to manufacture your new frames.



Surveyed and fitted by our approved installers Our network of carefully selected approved installers work across the UK.



Energy efficient construction Our garden rooms have double-glazed glass and high-quality insulation to retain heat.



Experts with years of experience Our team are here to help you every step of the way.



Guaranteed for your peace of mind There's a 10 or 15 year guarantee on garden rooms and a 5 year guarantee on pergolas and verandas.

HOW TO ORDER YOUR BESPOKE OUTDOOR LIVING SPACE

Buying a garden room, pergola or veranda is easy with Eurocell. Simply:

- 1. or go to eurocell.co.uk/gardenrooms to make an enquiry
- 2.
- 3.
- 4.
- 5.





15 year guarantee on Kyube Plus fram

O year guarantee o Kuvbe timber frame

Call us on O1773 842 3O7, email gardenbuildings@eurocell.co.uk





5 years guarantee Pergolas and Veranda

LET'S TALK ABOUT SUSTAINABILITY

Our garden rooms, windows and doors are made & recycled in the UK

Our pergolas and verandas are made from 100% recyclable aluminium

little maintenance. It's also one of the most

We're committed to reducing our impact on the environment

cutting down travel miles.



Our Kyube Plus Garden Room offers excellent thermal performance



GARDEN ROOMS, PERGOLAS & VERANDAS

THE RANGE

NEW




MODULAR GARDEN ROOMS

See pages 16-19 for more details.

KYUBE GARDEN ROOMS

See pages 20-23 for more details.





OASIS DELUXE PERGOLAS

See pages 3O-31 for more details.



OASIS GLASS VERANDAS

See pages 34-35 for more details.



OASIS PERGOLAS

See pages 32-33 for more details



OASIS POLYCARBONATE VERANDAS

See pages 36-37 for more details.



KYUBE PLUS MODULAR GARDEN ROOMS

warm and quiet space too.

vertical panels – either in natural FSC larch or

They come with a double-glazed sliding patio door,







Choose from a range of options





style

colour

The Kyube Plus offers a full room solution, with al the usual comforts you'd expect inside your home.

It's fully insulated and comes with an electric panel heater to keep you warm in cold weather. The insulation also prevents it from getting too hot in summer and provides soundproofing, so you won't have outside noises distracting you.

And, of course, just like your home, there's a full electric pack with plug sockets and lighting. So, you can use the space night and day. The interior is fitted with OSB board, giving you a blank canvas, with the flexibility to add your own finish. Or you can opt to have the inside plastered. Then add your own flooring or choose our interior pack, which has a choice of luxury vinyl flooring and PVC skirting, both in a choice of three colours.

See pages 40-43 to see all the size and colour options available.









WHAT'S INCLUDED




Ultra-secure locks

 A multi-point locking system keeps your things safe
 Internal electric kit included
 Includes four spotlights, one double switch, three double sockets and a 2kW panel heater
 Unfinished interior with optional plastering The interior is finished with OSB board, with the option to have it fully plastered

Optional flooring pack With a choice of three flooring and three skirting colours

KYUBE GARDEN ROOMS





If you want more flexibility with your interior, the Kyube timber frame is the best choice. It has unfinished timber walls and floor, or you can choose insulated OSB board. Either way, it's a blank canvas, ready for you to add your own finish.

But if you don't want the hassle of doing it yourself, opt for our interior pack. It consists of wall cladding in a choice of colours, luxury vinyl flooring and PVC skirting. Giving you a high-quality interior finish. And, as standard, there's a full electric pack with plug sockets and lighting. So, you can use the space night and day.

See pages 44-47 to see all the size and colour options available.





WHAT'S INCLUDED



Pressure-treated timber frame With a 10 year guarantee

Maintenance-free composite cladding Choose from six New England colours



Optional corner double-glazed window Available when paired with a French door



Double-glazed French, sliding or bi-fold doors Energy-efficient with a choice of three frame colours Ultra-secure locks A multi-point locking system keeps your things safe

Low-maintenance weatherproof roof
 With EPDM rubber to withstand any weather

) Electric kit included Includes a consumer unit, power sockets and external lights

Unfinished interior with optional insulation and interior pack Create your own design, or let us help

CREATE YOUR PERFECT INTERIOR KYUBE INTERIOR PACK

to use as soon as it's installed.



Recycled PVC-U skirting

A skirting board adds a finishing touch to your room. Its surface never needs sanding or painting. Simply wipe clean to keep it looking its best.

Choose from three stunning colours: English oak, white satin and anthracite grey.



like the idea of your valuables being seen? Or





Wall cladding

Panelled walls are the perfect way to create a cosy atmosphere in your garden room. They're incredibly durable and easy to clean.

Choose from three classic colours and textures: fun wood, brown slate and light wood.



Luxury vinyl tile flooring

Vinyl flooring is ideal for garden rooms. It's easy to clean, slip and water-resistant. and adds sound and insulating properties to help your room feel snug all year round.

Choose from three beautiful wood effect colours: English oak, Irish oak and Swedish oak.



FOR WHEN YOU NEED MORE STORAGE KYUBE ADD-ON STORAGE

your garden room and provides extra space for





OASIS PERGOLAS & VERANDAS

WHY CHOOSE AN ALUMINIUM PERGOLA OR VERANDA?

 (\checkmark)

 (\checkmark)

Aluminium is more durable than other pergola and veranda materials, making them an excellent investment.

An aluminium pergola or veranda offers a strong construction that will probably last you a lifetime.





 \checkmark

Aluminium pergolas and verandas have a long lifespan, meaning your investment will give you many years of care-free enjoyment and outdoor living.

Aluminium requires little maintenance.

OASIS DELUXE PERGOLAS







OASIS PERGOLAS

with automated fixed rotating louvres


With an Oasis pergola, you decide how much you want to enjoy the sun and weather. Using a remote control, simply tilt the roof louvres to different positions to adjust the light, shade and airflow. So, you can enjoy your outside space all year round.

Our Oasis pergolas are available in six sizes, ranging from our smallest at 3×3.0 Im to our largest at 4.95×3.5 m. And you can choose to have it attached to your house, or freestanding.

Oasis pergolas also come with the option to add an LED light strip. Providing an easy way to enjoy your space after dark.









OASIS PERGOLAS

Choose from a range of options



Available in six sizes



Choose freestanding or wall mounted



Comes with a texturised grey frame



LED strip lights available

OASIS GLASS VERANDAS

with a glazed roof

Enjoy the daylight and uninterrupted views of trees, birds and stars under a beautiful clear glass veranda. Our Oasis glass verandas aim to bring enrichment to your outdoor life and a feeling of pure luxury. They give you space to enjoy being outdoors while offering you shelter from bad weather. And a glass roof means they won't block out the light coming through your home's windows widths and four depths, ranging from our smallest at 4.06 x 2.50m to our largest at 6.06 x 4m.

There's also a choice of frame and gutter. You can choose square or half-round legs, with or without a footplate. And the gutters can be classic shaped or round. This gives you more flexibility to choose a frame that complements the style of your home.

Our Oasis glass verandas have an aluminium frame in a choice of three colours: white textures, cream white or grey textured. They're available in three







OASIS GLAZED ROOF VERANDAS

Choose from a range of options



Available in three widths



Frame colours – White, cream



Available in four frame projection sizes



Square or halfround legs & round or classic gutters

OASIS VERANDAS

Our Oasis polycarbonate verandas have an aluminium frame in a







Choose from a range of options







Available in five depths



DESIGN YOUR BESPOKE OUTDOOR SPACE

Garden rooms, pergolas and verandas

Our garden rooms, pergolas and verandas are designed to be versatile. That means you can choose the size, finish and specifications to create a bespoke design that suits your needs.

The following pages take you through all the options available to help you plan your dream space. But don't forget, our expert team are on hand, waiting to take you through the journey when you're ready.

HOW TO DESIGN YOUR GARDEN ROOM

Step 1:	Choose Kyube or Kyube Plus
Step 2.	Choose your size
Step 3:	Choose your cladding colour
Step 4:	Decide if you want a canopy (Kyube Plus only)
Step 5:	Choose your door style and optional corner window (Kyube only)
Step 6:	Decide if you want an optional interior pack or storage extension



KYUBE PLUS

CHOOSE: SIZE CLADDING COLOUR CANOPY INTERIOR PACK STORAGE EXTENSION

See pages 40-43 for all the options.



KYUBE

CHOOSE: SIZE CLADDING COLOUR DOOR STYLE & COLOURS CORNER WINDOW INTERIOR PACK

See pages 44–47 for all the options

HOW TO DESIGN YOUR PERGOLA OR VERANDA

Step 1:	Choose a pergola or veranda
Step 2.	Choose your roof type
Step 3:	Choose your size
Step 4:	Choose wall mounted or freestanding
Step 5:	Choose your frame colour (Verandas
Step 6:	Choose your leg, gutter and footplo



PERGOLA

CHOOSE: ROOF TYPE SIZE ALLMOUNTED OR FREESTANDING LIGHTING OPTION

See pages 48-49 for all the options



g and if your require lighting (Pergolas only)

only)

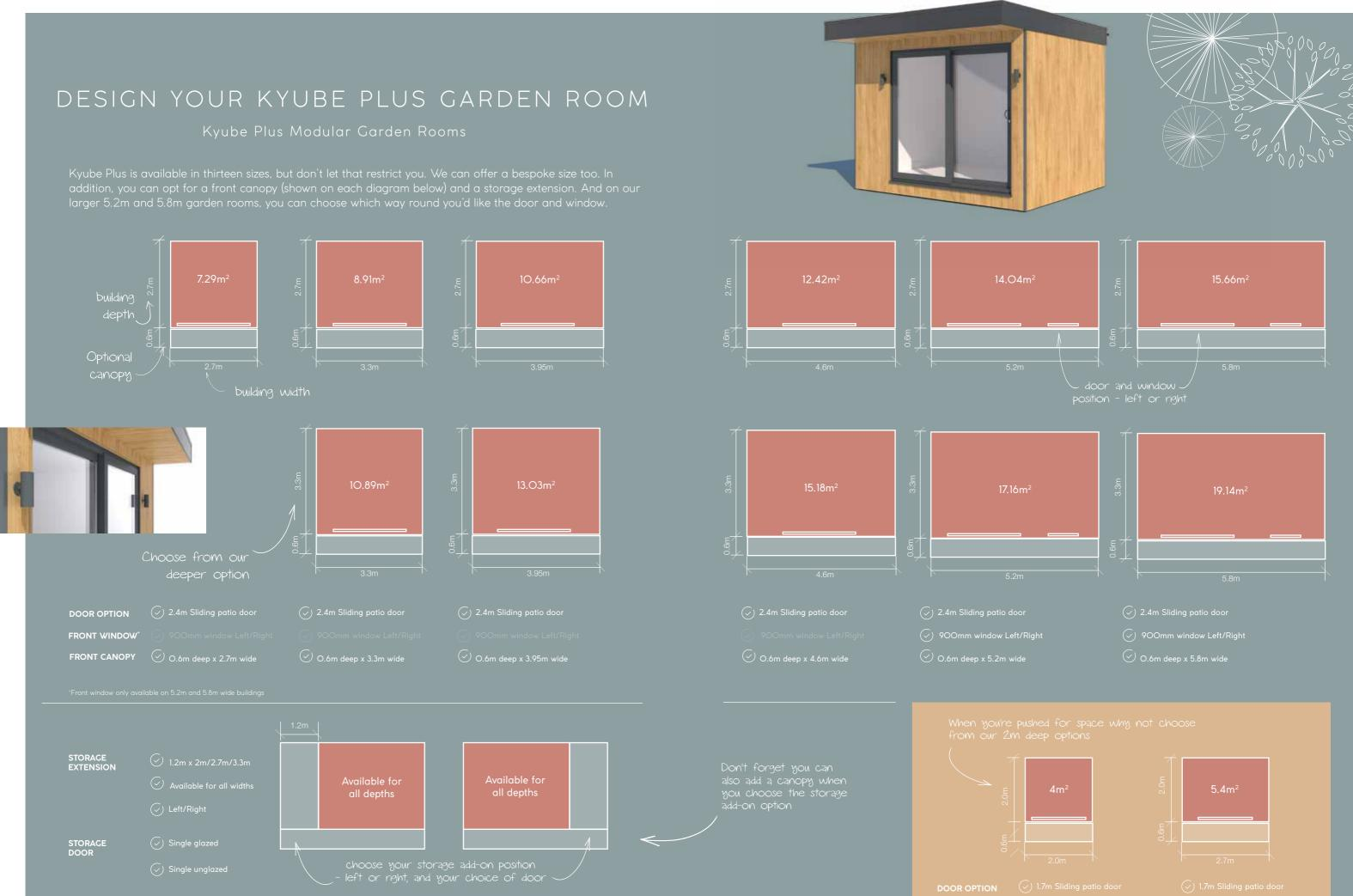
ate type (Verandas only)



VERANDA

CHOOSE: ROOF TYPE SIZE FRAME COLOUR LEG, GUTTER & FOOTPLATE

See pages 50-51 for all the options.



DESIGN YOUR KYUBE PLUS GARDEN ROOM

EXTERNAL CLADDING







SHEFFIELD CONCRETE PVC











DOOR & WINDOW FRAMES

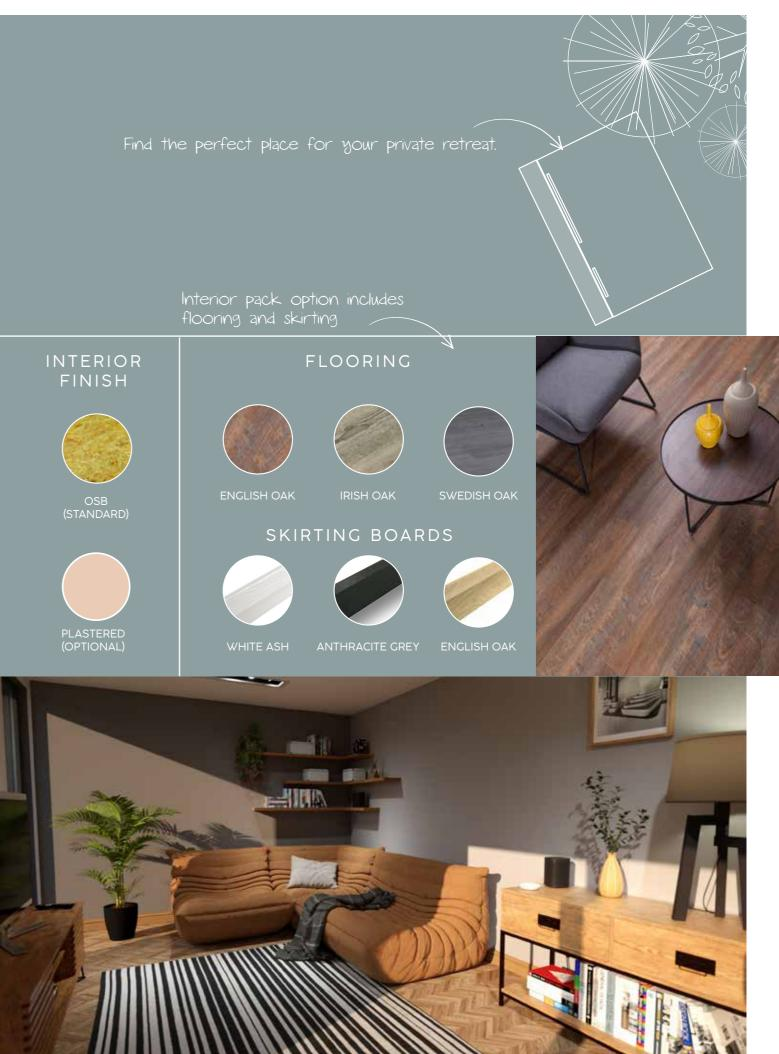


ANTHRACITE GREY

DOOR FURNITURE

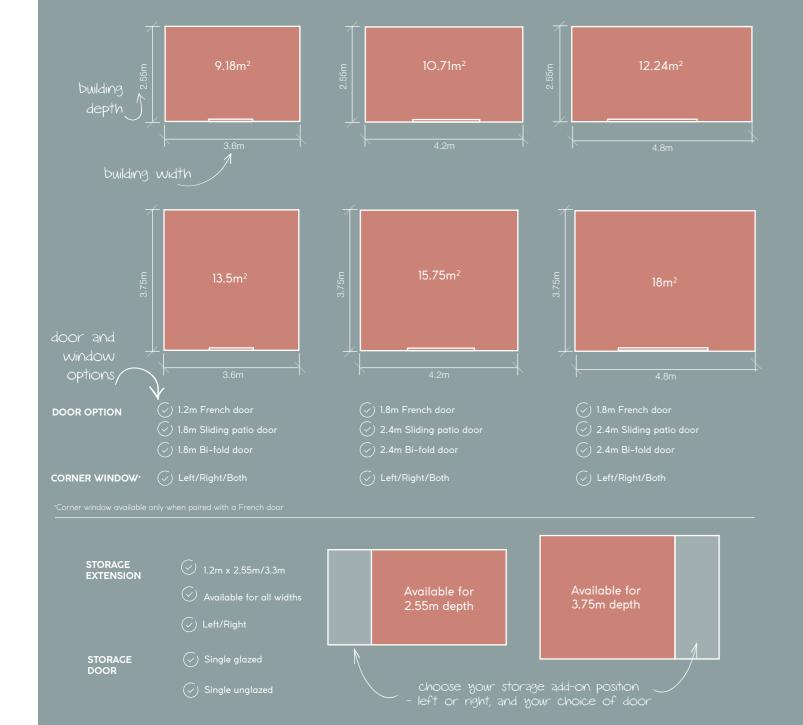


SATIN BLACK



DESIGN YOUR KYUBE GARDEN ROOM

DOOR OPTIONS

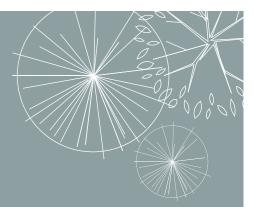






FLOOD WITH NATURAL LIGHT





STORAGE EXTENSION



DESIGN YOUR KYUBE GARDEN ROOM

Choose from six external cladding options

six composite cladding options

EXTERNAL CLADDING









flooring and skirting

INTERIOR FINISH





(OPTIONAL)

PLASTERBOARD (OPTIONAL)

FLOORING







ENGLISH OAK

IRISH OAK

DOOR & WINDOW FRAME COLOURS




GOLDEN





SATIN BLACK






Choose the interior pack or let your creativity run wild




DESIGN YOUR OASIS PERGOLA



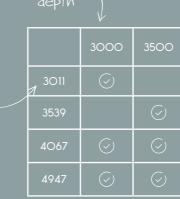
DELUXE PERGOLA WITH RETRACTABLE ROOF

PERGOLA ROOF



STANDARD PERGOLA WITH FIXED ROTATING LOUVRE ROOF

STANDARD PERGOLA

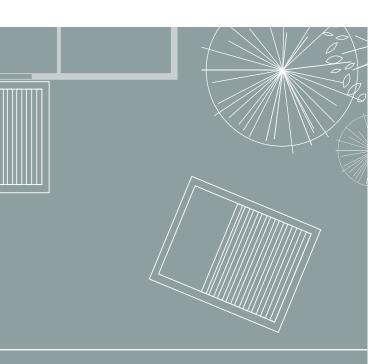




PERGOLA FRAME




LED STRIP LIGHTS

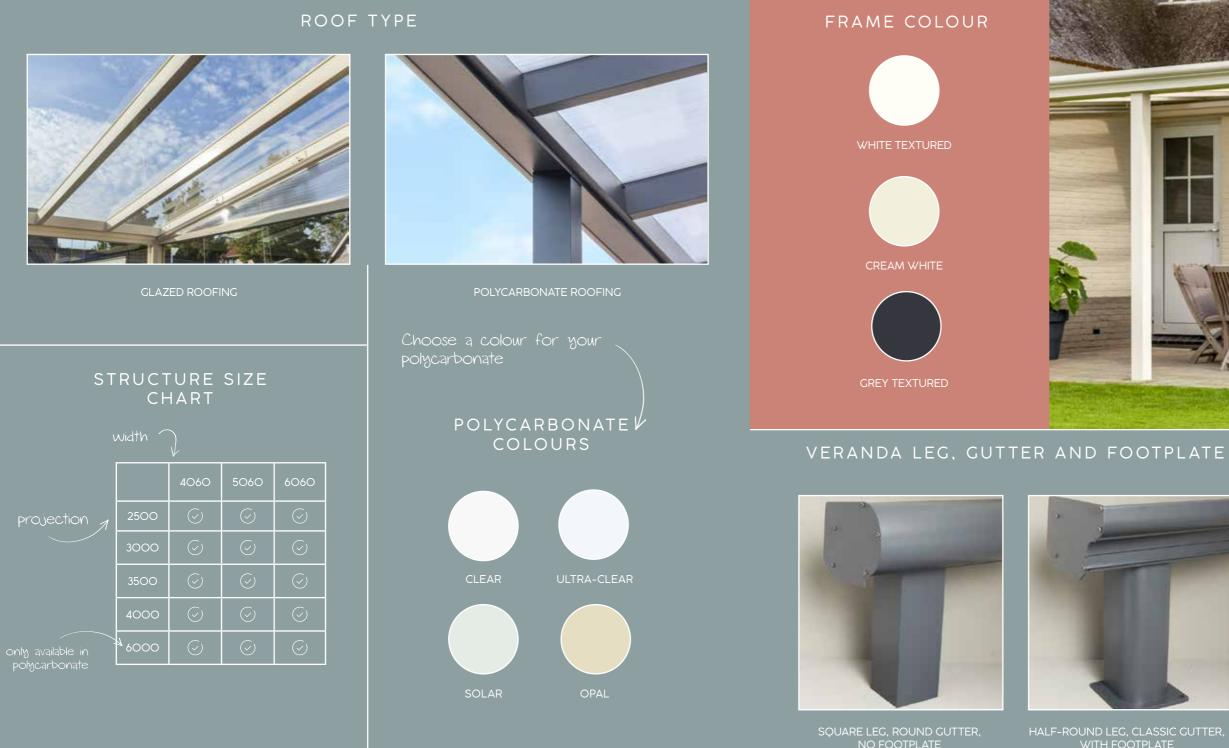


SIZE CHART

	depth			
uidth		3000	3500	4000
лати	3014	\bigcirc		
	3517		\bigcirc	
	4128	\bigcirc	\bigcirc	\bigcirc
	4964	\bigcirc	\bigcirc	\bigcirc
	6078	\bigcirc	\bigcirc	\bigcirc



DESIGN YOUR OASIS VERANDA







gutter and leg type

RANGE COMPARISON KYUBE GARDEN ROOMS

FEATURES	KYUBE GARDEN ROOMS		
EXTERIOR	KYUBE TIMBER FRAME	KYUBE PLUS	
Foundations type	Concrete base recommended. Can use	Concrete base recommended. Can use	
	ground screws.	ground screws.	
Frame construction	Pressure treated timber with a 10 year guarantee	Prefabricated panels with a 15 year guarantee	
External cladding	Coastline composite cladding in a choice of six colours	PVC-U cladding in a choice of four colours, timber in 2 colours	
FSC certified timber			
Side storage add-on	Optional – 1200mm with glazed or solid door	Optional – 1200mm with glazed or solid door	
Insulation	Optional		
Soundproofing	Optional		
Roof material	Low maintenance EPDM rubber roof	Low maintenance EPDM rubber roof	
Roof canopy	No	Optional 600mm for all building widths	
External lights			
Double-glazed door options	Sliding patio, bi-fold or French	Sliding patio on all buildings	
Double-glazed window options	Optional corner window with French door (left/ right/both sides)	Optional front window on 5.2m and 5.8m width buildings only	
Window and door frame material	PVC-U	PVC-U – Anthracite Grey	
Ultra-secure multi-point locking			
INTERIOR			
Walls	Unfinish. Optional timber board and cladding finish	OSB finish. Optional plaster finish	
Flooring	Unfinished. Optional timber board and vinyl flooring	OSB finish. Optional vinyl flooring	
Ceiling	Unfinished. Optional timber board and cladding finish	OSB finish. Optional plaster finish	
Skirting board	Optional PVC-U skirting	Optional PVC-U skirting	
Electric pack			
Electric sockets			
Lighting			

RANGE COMPARISON OASIS PERGOLAS & VERANDAS

FEATURES	OASIS PERGOLAS		OASIS VERANDAS	
	PERGOLA	PERGOLA DELUXE	VERANDA - GLAZED	VERANDA - POLYCABONATE
Veranda at home				
Free-standing veranda				
Roofing: Polycarbonate				
Roofing: Other		Panels		Polycarbonate
Motorized (SOMFY)				
Maximum width (mm)	3500	4000	6060	6060
Maximum projection (mm)	4947	6078	6000	6000
Maximum span on two posts (mm)	4947	6078	4000	4000
Available colours	Anthracite Grey	Anthracite Grey	Anthracite Grey/ Cream/White	Anthracite Grey/ Cream/White
Decorative gutter front options	Straight	Straight	Round/Classic	Round/Classic
Post options	Square	Square	Square/Half-round	Square/Half-round



USEFUL INFORMATION CHOOSING THE PERFECT PLACE FOR YOUR GARDEN ROOM

There are a few important things to consider when you're deciding where to put your garden room. So, we've put this guide together to help you.

- How is your garden room going to be used? To ensure you get the right size garden room for your needs, it's important to think about how it will be used now and in the future. For example, if it's going to be an office for one person, is it possible you may need room for two people later? Getting the right size from the start can save you a lot of cost and hassle in future.
- What time of day are you going to use it? The way light comes into a room can change the way it feels. Having the door or windows facing south or west will capture natural light and increase the temperature of the room. But if they're facing north or east, the room may feel dark and cool.
- How are you getting to your garden room? If you're planning to use your garden room all year round, you may want to lay a path from the house to the room so you don't have to walk over wet or muddy grass during the winter.
- How will electrics get to your garden room? All our Kyube garden rooms come with electrics, which means a cable will need to be run from the house to the building. So, consider the path of the cable and ensure there are no obstacles in the way.

(~) Consider fences and hedges

If you're planning to put your garden building near a fence or hedge, you'll need to leave a minimum 1m gap. This is to ensure our installers have space to construct the building, but also so you can maintain the hedge or fence and clean the building.

(~) What about your view?

The view from your garden building can change the way you feel about it when you're in it. So, sit in the space you're thinking of using and consider where the doors and windows will be and what you'll be able to see from there. If you want a quiet space where you can work or relax, keep the building away from overlooking neighbours and their barbecue and play areas.

(What's the condition of the ground?

Your garden room needs to be built on flat, welldrained ground. So, think about what the ground is like at different times of the year. If it's regularly water-logged, then it's probably not the best place to put it.

USEFUL INFORMATION PLANNING PERMISSION

Garden rooms

We know applying for planning permission to make changes to your home can be a lot of hassle that takes months to sort out. And we know you don't want to wait! That's why we've carefully designed our garden rooms so that planning permission isn't needed in 90% of cases.

We've achieved this by designing our garden rooms to meet and exceed building regulations. And we've built them to a height that falls within permitted development. However, there are some rare exceptions to this.

Pergolas and verandas

If you plan to put your pergola or veranda at the back of your house, then planning permission normally isn't needed unless you live in a conservation area. However, you will need planning permission if you want to put your pergola or veranda at the front of the house or at the side, between the house and a boundary wall.

FOUNDATIONS

When you're buying a garden room, the foundations may be the last thing you think about. But they're an essential feature. A strong, stable foundation is vital to ensure your garden room is supported for years to come.

Ground screws are huge screws that are bored deep into the ground. The heads of the screws protrude above the ground providing a stable, level surface for your garden building to be built upon.

We recommend having your garden room installed on a level concrete base or with ground screws. You may need planning permission if:

- you want to build in front of the principal elevation of your house (generally classed as the elevation containing the front door)
- you live in a conservation area
- you live in a listed building
- your building takes the total area of land occupied by buildings to over half (not including the original dwelling house as it was in 1947)
- you or anyone else plans to live in the building

If you think you'll need planning permission, or if you're not sure, please consult your local planning office.

What are ground screws?

GARDEN ROOMS, PERGOLAS & VERANDAS IN FIVE EASY STEPS

Follow these simple steps to get started straight away!

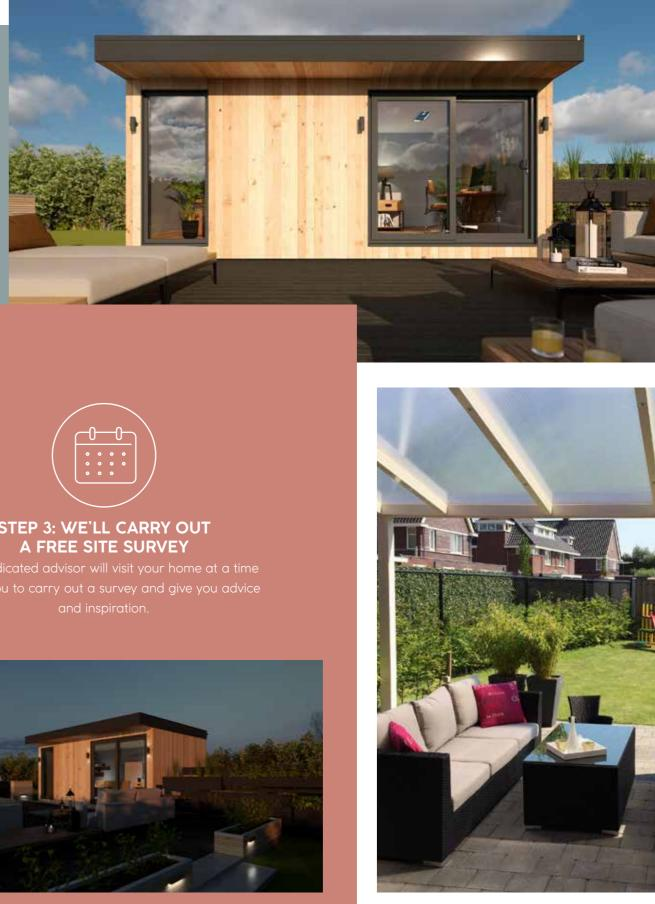


STEP 1: MAKE AN ENQUIRY

eurocell.co.uk/gardenrooms, email us at gardenbuildings@eurocell.co.uk or call us on **O1773 842 307** to



STEP 2: YOU'LL BE ALLOCATED A DEDICATED ADVISOR





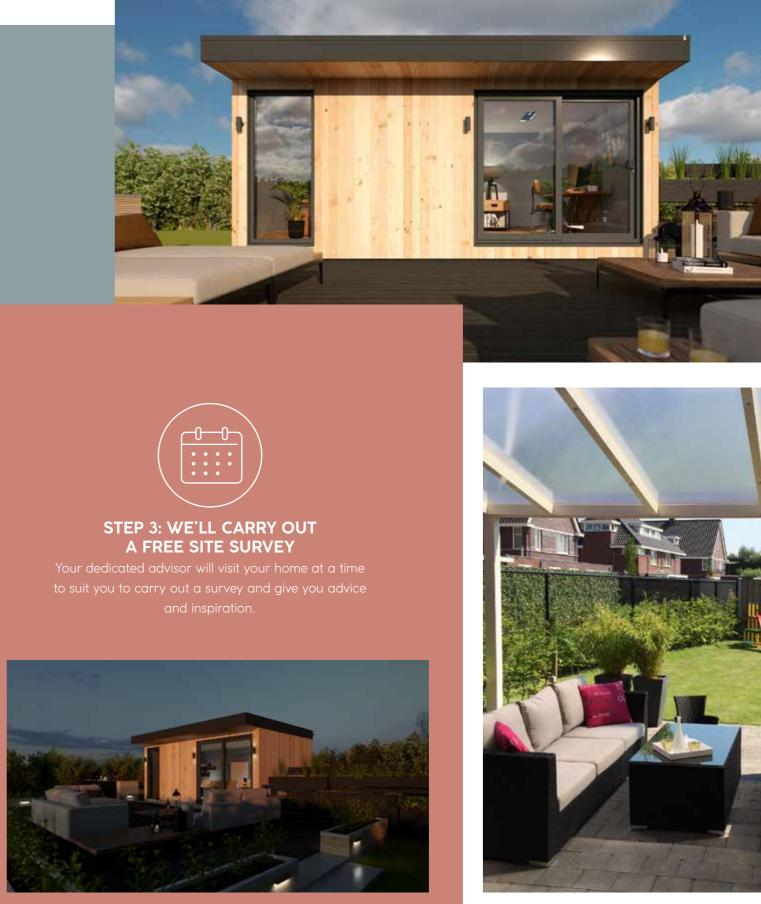


STEP 4: WE'LL SEND YOU A FREE **NO-OBLIGATION QUOTE**

Your dedicated advisor will send you a free quote,




STEP 5: WE'LL INSTALL YOUR GARDEN ROOM, PERGOLA OR VERANDA



Call us on O1773 842 307, email gardenbuildings@eurocell.co.uk or visit eurocell.co.uk/gardenrooms and get started today!

Our friendly call centre advisors are here to help Monday - Friday: 8:30am to 5:00pm

Then, sit back, relax and enjoy your new space.

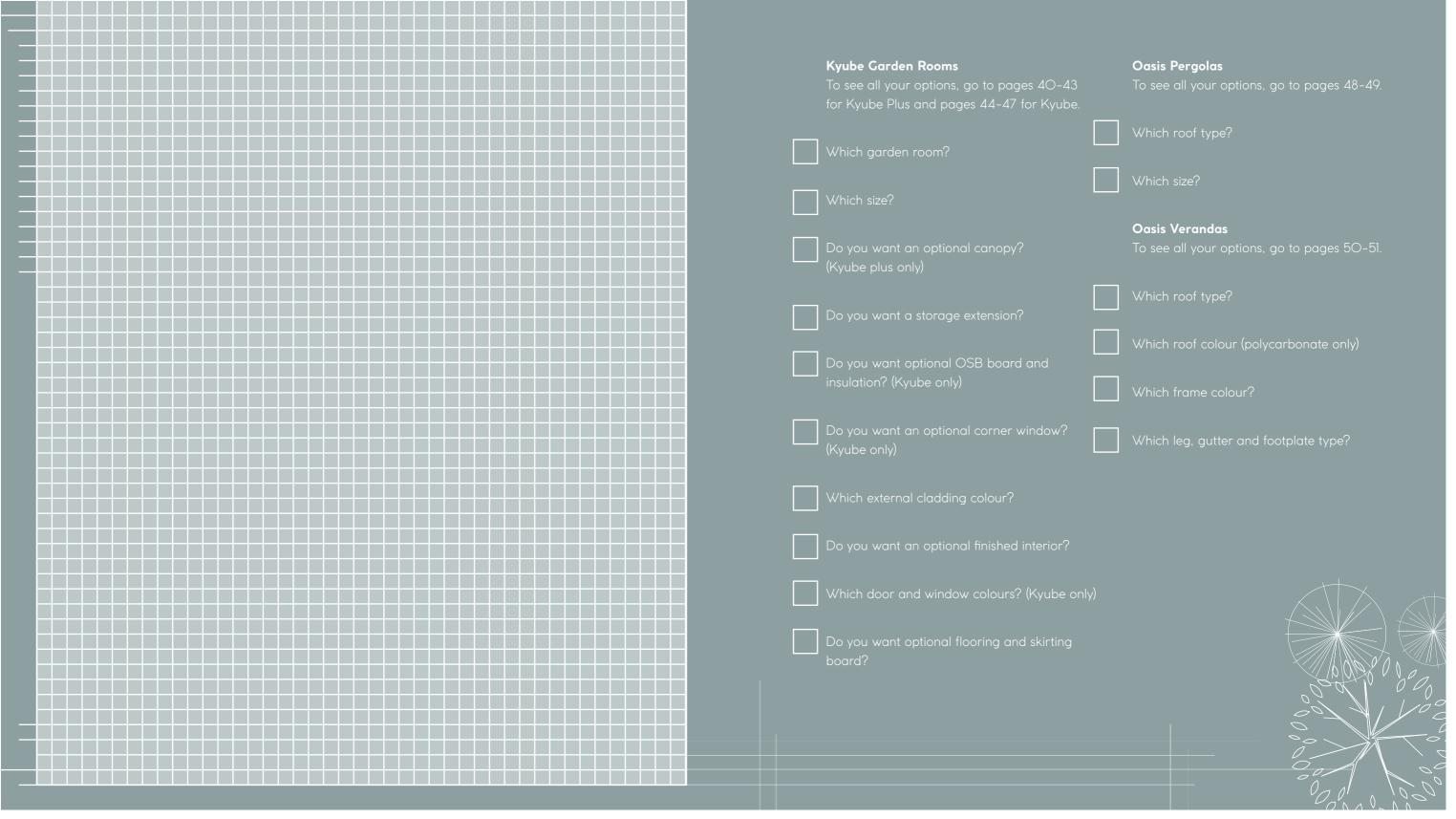


DESIGN GRID

DESIGN CHECKLIST

Jse the space below to design your perfect garden room, pergola or veranda





⁻ living space? Use the checklists below to help you.





Product specification is subject to change without notification. Please also note that colours shown are illustrative only, as the printing process does not allow 100% accurate colours to be reproduced.



MADE & RECYCLED IN THE UK

OUTDOORLIVBRO | EU00504 ls1/Mar 22